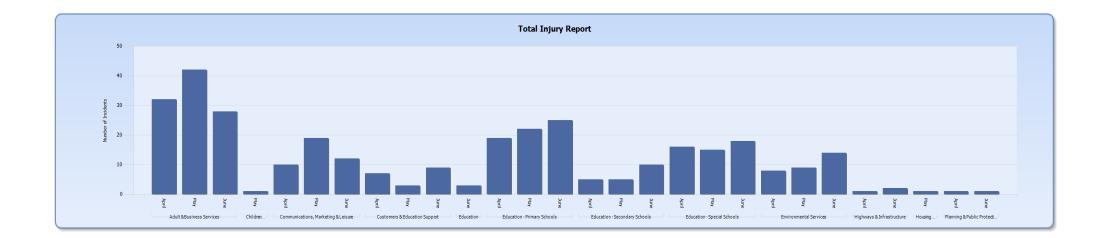


Total Injury Report April 2015 – July 2015

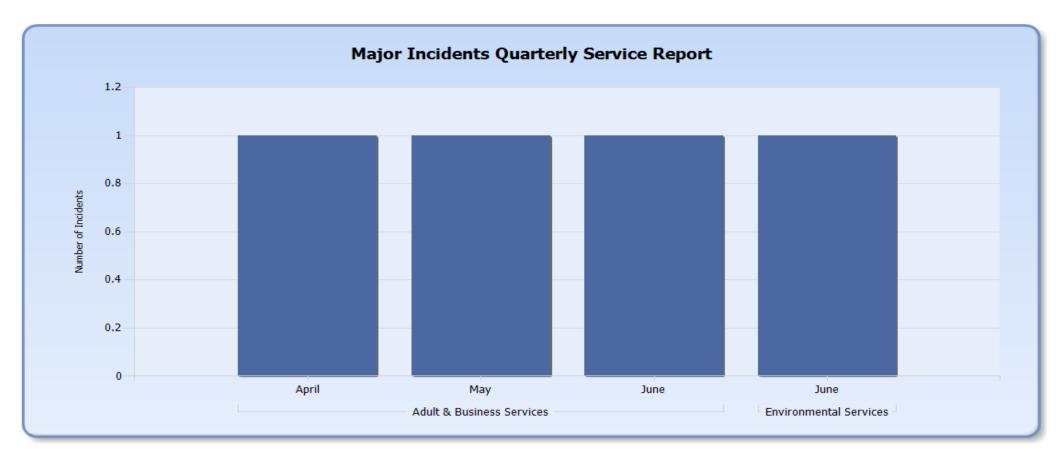




Incident Type	Month	Number of Incidents
Asset Damage -	Total	9
Major Injury - Fracture	Total	2
MAJOR INJURY - SOFT TISSUE INJURY	Total	2
MINOR INJURY	Total	2
MINOR INJURY - ABRASION	Total	22
Minor Injury - Asphyxiation	Total	1
Minor Injury - Bite (Human)	Total	4
Minor Injury - Bite / Sting (Animal)	Total	5
Minor Injury - Bump / Lump	Total	40
Minor Injury - Burn Chemical	Total	1
Minor Injury - Burn hot / Cold	Total	1
Minor Injury - Concussion	Total	2
Minor Injury - Contusion	Total	4
Minor Injury - Crush / Impact	Total	22
Minor Injury - Dislocation	Total	5
Minor Injury - Eye Injury	Total	2
MINOR INJURY - FRACTURE	Total	13
Minor Injury - Incised Wound (Deep Cut)	Total	3
Minor Injury - Inhalation of Substance	Total	1
Minor Injury - laceration - Rip/Tear	Total	8
Minor Injury - Loss of consciousness	Total	2
Minor Injury - Nose Bleed	Total	2
MINOR INJURY - PUNCTURE / STAB WOUND	Total	1
Minor Injury - Scratch	Total	12
Minor Injury - Soft Tissue Injury	Total	37
Minor Injury - Spinal Injury or Fracture	Total	6
Minor Injury - Swelling	Total	11
Non Injury -	Total	112
TEST	Total	1
Vehicle -	Total	5
Total		338



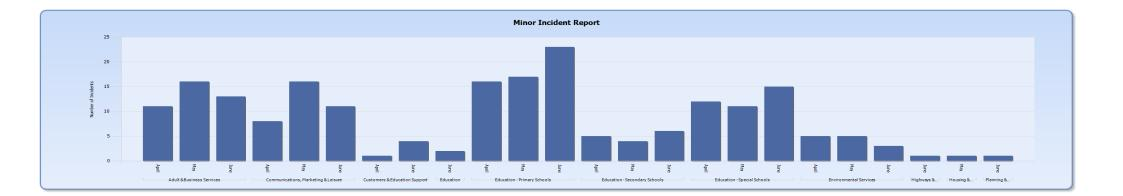
Major Injury Report April 2015 – July 2015



Incident Type	Month	Number of Incidents
Major Injury - Fracture	Total	2
MAJOR INJURY - SOFT TISSUE INJURY	Total	2
Total		4



Minor Injury Report April 2015 – July 2015





MINOR INJURY	Total	2
MINOR INJURY - ABRASION	Total	22
Minor Injury - Asphyxiation	Total	1
Minor Injury - Bite (Human)	Total	4
Minor Injury - Bite / Sting (Animal)	Total	5
Minor Injury - Bump / Lump	Total	40
Minor Injury - Burn Chemical	Total	1
Minor Injury - Burn hot / Cold	Total	1
Minor Injury - Concussion	Total	2
Minor Injury - Contusion	Total	4
Minor Injury - Crush / Impact	Total	22
Minor Injury - Dislocation	Total	5
Minor Injury - Eye Injury	Total	2
MINOR INJURY - FRACTURE	Total	13
Minor Injury - Incised Wound (Deep Cut)	Total	3
Minor Injury - Inhalation of Substance	Total	1
Minor Injury - laceration - Rip/Tear	Total	8
Minor Injury - Loss of consciousness	Total	2
Minor Injury - Nose Bleed	Total	2
MINOR INJURY - PUNCTURE / STAB WOUND	Total	1
Minor Injury - Scratch	Total	12
Minor Injury - Soft Tissue Injury	Total	37
Minor Injury - Spinal Injury or Fracture	Total	6
Minor Injury - Swelling	Total	11
Total		207